## The Way

Before the "walktrough" starts I would like to say that it is not a classic walktrough because the player himself has to decide what he thinks is right and has to live with the consequences. I can only write what I have chosen.

Here you can direct click on the route for each Chapter.

Chapter 1

Chapter 2

Chapter 3:Route ARoute BRoute C

Chapter 4: Route A Route B

Chapter 5: Route A

## Chapter 1:

- Click on the left arrow and say yes. This is for a note in the Diary.
- Click on your arrow pointing to the front door.
- In the Entrance hall click on the left arrow pointing to the photos. This is for a note in the Diary.



Ĩ

- Click on the left arrow what goes into the kitchen.
- Click on the right arrow and talk with Janet.
- Click on the left arrow.
- Optional: click on Adele and talk with her.
- Optional:Press on the left gearwheel two times.And say yes. And choice what you want.Each choice has differens scenes.It doesn't affect the story.
- Go back to the Entrance hall and use the arrow that goes up.
- Use the arrow on the left door.
- In the Mc room use the left arrow
- Click on the top bottom of the drawers.
- click on the bottom gear of the drawers. In this is a photo from the mc his parents and you become a note in the diary.
- Use twice the right arrow.

• Click on the top right gearwheel. Look at the picture



• Click on the keys name.Look at the picture.



• Click on the top button from the drawer with the white doors.

Click on the photo. This is for a note in the diary. Look at the picture.



• Click twice on the left arrow

٠

- Optional: Click on the diary.It's the book on the table.
- Click on the top button from the drawer
- Click on Back to Miss Jonas.See Picture



• Click on continue and then it's worth the risk

• Click on the name Janet.See Picture



• Click on Go ahead

Thats is for the First

Chapter.Click here for

Chapter 2

## Chapter 2:

In the end of this Chapter starts the 3 routes.

# After the next decision there will be a different text (First for Route A at chapter 3)

- You have to decide what you want to do with the photo
- Monique. But it doesn't matter which girl you choose.
  After the next two decision options there will be different scene at the lake!!!
- You have to decide whether you want to drink or not. But I've chosen "I don't want to to"
- You have to decide whether you want to drink or not.. But I've chosen "Don't drink"

## Optionally you can click on the red circles.See photo:



- Otherwise click on the left cabinet
- Click on the door and choice "Go out"
- You have to decide if you want to go to Matt's house. But I've chosen "Reject"
- Peek
- It's worth a try
- You have to decide whether you want to drink or not. But I've chosen "No,i will not drink"
- You have to decide if you want to be more than friends with Estelle. But I've chosen "She Likes me,and I want to kiss her"

That's it with Chapter 2 but now you have to decide which of the 3 routes you want to play. The explanation of each route is the start of it, from then on the story is different to every other route.

Route A: MC saves Adelle before the kidnapping. Route B: MC and Adele will be kidnapped. Route C: Only Adele is kidnapped.

### Route A:

Don't drink Vodka (After the Mc is in the store don't klick the mouse to fast else you don't see the knee option!!!!)





Thats it.Click here to continue the Route A

## Route B:

- Drink Vodka
- Attack him!

Thats it. Click here to continue the Route B


## Route C:

Drink Vodka

Run into the store
 Thats it. Click <u>here\_to</u>
 continue the Route C

## Chapter 3

## Route A:



- It doesn't matter what you answer.I've chosen "Say i knocked"
- You have to decide if you want to Look or not. I've chosen "Look"
- You have to decide if you want to tell Jannet about Monique or not. I've chosen "Tell about Monique"
- You have to decide if you want kiss Janet or not. I've chosen "Kiss her" After the next decision there will be different scene!!!
- You have to decide if you Do a massage or not. I've chosen "Do a massage"
- You have to decide if you want to Peek or not. I've chosen "Peek"
- You have to decide if you want to Peek or not. I've chosen "Peek"

That's it for Chapter 3.Click here to continue the Route A

## Route B:


Yellow circle = Optional

Red circle = You have to click there

Numbers between the red circles = What to press first















• Kill Her (You have to kill her or she'll shoot you)




That's it for Chapter 3.Click here to continue the Route B

## Route C:

- You have to decide if you open the door or not. I've chosen "Open the door"
- You have to decide if you open the door or not. I've chosen "Open the door"
- You have to decide what Anna looks like. I've chosen " I like the way Anna looks. Janet, no need to be dramatic. It's okay"
- **Optional**: Depending on what you have selected in chapter 2 the things with Estelle you have to decide if Estelle should sit down or not. For me the selection was not there
- You have to choose between three things. I've chosen "I love you too"
- You have to choose if Continue or not. I've chosen "Stop"


#### Start from version 0.22a:

You have to choose if you open the eye and look to Sonya or not. I've chosen
 "Open my eyes and look at Sonya's body "














• Here you have to choose if you read the diary or not. I've chosen "read the diary". If you don't do this then you didn't find the password from the laptop.











The next 2 pictures are optional. If you do this then you have later a little talk between the MC and Sonya else not. But only if you stay later by her.





• Here you have to choose if you smell them or not. I've chosen "smell them"



 Here you have to choose if you peek on Sonys or not. I've chosen "keep an eye on Sonya" If you will you can now click the other buttons on every scene. Or you can click on the top righ to continue

• Here you have to between the 3 options. I have chose "Stay here. Wipe the tears off her eyes"

That was it with this chapter and for the version 0.22a

## Chapter 4

## Route A:

- You have to decide if you kiss Adele or not. I've chosen "Kiss her"
- You have to decide if you jerk off or not. I've chosen " Do what she says" The next choice give a different scente
- You have to decide if you follow Maria or not. I've chosen "Follow Maria"

That's it for this Chapter.Click her to continue this route

## Route B:

## After the next decision there will be different scene!!!

- You have to decide if you Jealous about Victoria or not. I've chosen "Jealous " After the next decision there will be different scene!!!
- You have to decide how do you respond to this kiss?. I've chosen " Don't worry "
- You have to decide if you kiss Janet or not. I've chosen "Kiss Janet" After the next decision there will be different scene!!!
- You have to decide if you Soothe Lisa or not. I've chosen "Soothe Lisa "
- You have to decide if you kiss her or not. I've chosen "kiss her"
- You have to decide if stay longer or not. I've chisen "Let's stay here a little longer" else you don't have sex with her.

Save when the hint comes because the next scenes are under development!!!

- You can click on all girls name on the pc and after that click the arrow above it.
- You can click on all girls. There you become a extra scene with her.
- If you click on Adele than click on "Agree to that"
- If you click on Angelina this is This is under development and will be there in the next update for this route
- If you click on Janet i have chosen "Agree with that"

That's it for the version 0.23a

## Chapter 5:

## Route A:

- You have to decide if you Kissing the Breasts or Have sex. I've chosen "Kissing Breasts "
- You have to decide if you Lick the pussy or Have sex. I've chosen "Lick Pussy"
- You have to decide if you Make me feel good or Have sex. I've chosen " Make me feel good "
- You have to decide if you Make it wet or Have sex. I've chosen " Make it wet "
- You have to decide if you keep giving Blowjob or Have sex. I've chosen " keep giving Blowjob "
- You have to decide how do you think about Victoria. I've chosen "Very beautiful"

That's it for the version 0.24a